SUBLEASE OPPORTUNITY

2360 Boswell rd

78,350 SF

14 DOCK-HIGH LOADING

30' CLEAR HEIGHT

CHULA VISTA



Greg Pieratt, SIOR gpieratt@lee-associates.com 760.929.7837 CalBRE #01438576

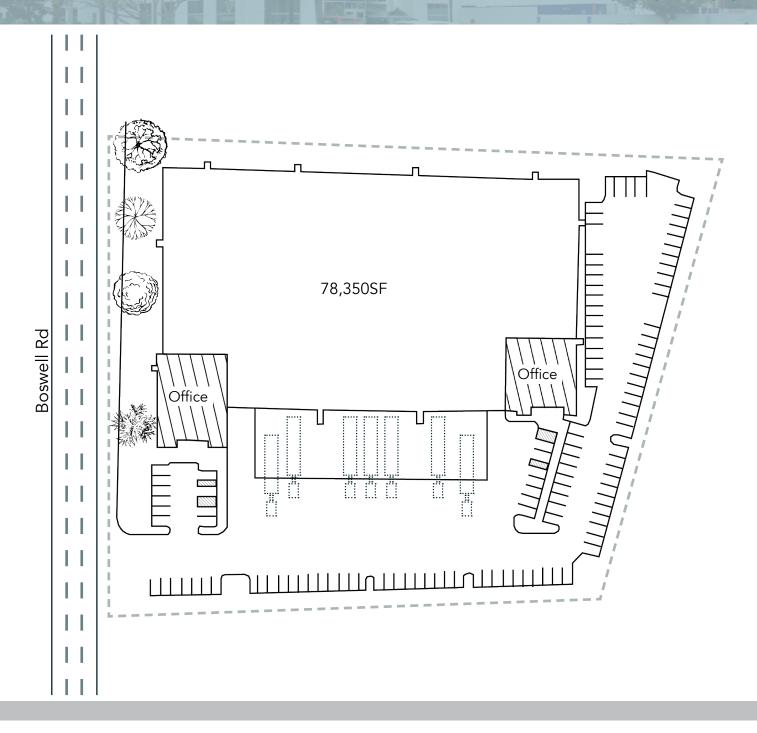
Reid Bassinger, SIOR rbassinger@lee-associates.com 214.208.3194 Lic #594384 LEE & ASSOCIATES

COMMERCIAL REAL ESTATE SERVICES

PROPERTY FEATURES




PROPERTY DESCRIPTION	DISTRIBUTION/WAREHOUSE
RENTABLE BUILDING AREA	78,350 SF
OFFICE SPACE	+/- 5%
PARKING	2/1000 (50 SPACES)
POWER	TBD
CLEAR HEIGHT	30'
DOCK-HIGH LOADING	14
GRADE-LEVEL LOADING	2
SECURED TRUCK COURT	YES
SPRINKLERS	ESFR
SKYLIGHTS	YES
SOLAR	NO
ZONING	М
LEASE RATE	\$1.18










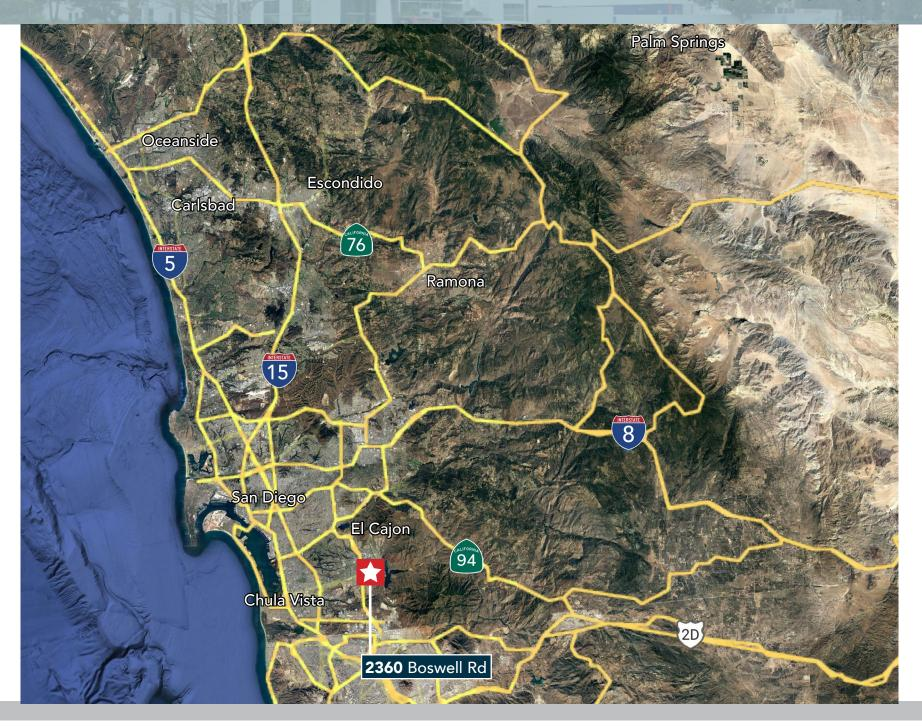


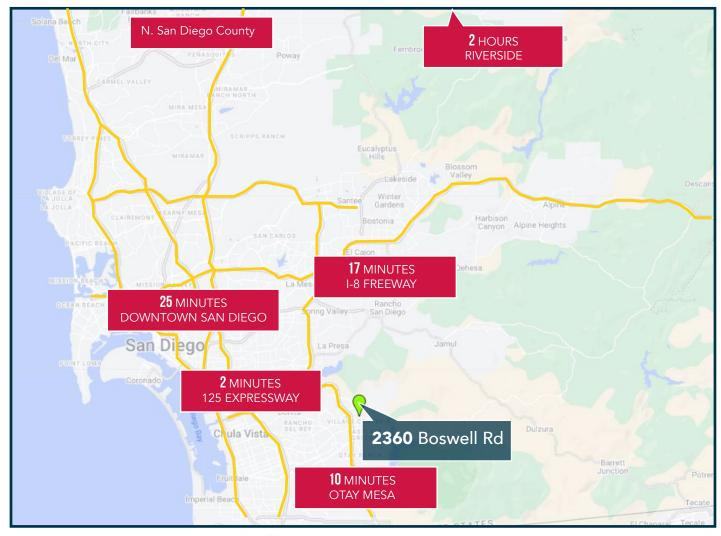














TOP OCCUPIERS

Amazon Delivery Service
Fedex
United Parcel Service
Navy Medical Center
Quest Diagnostics
Recovery Science Inc.
The Eastlake Self-Storage
Fimbres Consulting Group
Smartstop Self-Storage
Collaborative OT Solutions
TruSmile Dental
Crunch Fitness
Hampton Inn
Eastlake Cosmetic Surgery
Lowe's

MAJOR INDUSTRIES

Healthcare
Information, Communication,
& Technologies
Education
Innovation & Specialized
Manufacturing
Self-Storage

COLLEGES/UNIVERSITIES

Southwestern College
WestMed College
San Diego City College
Cuyamaca College
Grossmont College
Platt College San Diego
San Diego State University

CITY OF CHULA VISTA

The City of Chula Vista is located at the center of one of the richest cultural, economic and environmentally diverse zones in the United States. It is the second-largest City in San Diego County with a population of 276,000. Chula Vista boasts more than 52 square miles of coastal landscape, canyons, rolling hills, mountains, quality parks, and miles of trails. Chula Vista is a leader in conservation and renewable energy, has outstanding public schools, and has been named one of the top safest cities in the country.

Chula Vista means "beautiful view" and there is more to see and do here than you can imagine! Great year-round weather entices runners, hikers, cyclists, birders, and outdoors enthusiasts from the bay to the lakes. Visit the bayfront with the Sweetwater Marsh National Wildlife Refuge and the Living Coast Discovery Center. The Chula Vista Marina & Yacht Club awaits kayakers and boaters. Cycle the Bayshore Bikeway and see more wonders on San Diego Bay. Eastlake offers residents an area for walking or biking around the lake and Otay Lakes provides quiet picnics and boating.







INFORMATION &
COMMUNICATION
TECHNOLOGY,
MANUFACTURING,
HIGHER
EDUCATION



Lee & Associates Commercial Real Estate Services, Inc. - NSDC | 1902 Wright Place, Suite 180, Carlsbad, CA 92008 www.lee-associates.com/sandiegonorth | P: (760) 929-9700 F: (760) 929-9977