

30,000 - 203,244 SF | FOR LEASE

ANDY IRWIN

RE Lic. #01302674 858 410 6376 andy.irwin@am.jll.com

JOE ANDERSON

RE Lic. #01509782 858 410 6360 joe.anderson@am.jll.com

GREG LEWIS

RE Lic. #01365602 858 410 1251 greg.lewis@am.jll.com





Otay Mesa Location

Available Q3 2023

- Part of a 50-acre corporate industrial and technology park
- Mass transit stop near site
- Located on 905 freeway at Britannia Boulevard interchange
- All sitework completed
- Corporate design guidelines, landscaping and CC&R's
- U.S. Department of Commerce Foreign Trade Zone
- Flexible design allows for industrial, R&D, manufacturing and corporate engineering buildings



± 203,244 SF two building development



premier location directly on the SR-905 freeway



interchange located at the Britannia Blvd diamond interchange with excellent ingress egress



blocks from International Border



reverse commute time-saving reverse commutes



PHASE II

7498 Colchester Court 7222 Airway Road Total

102,099 SF 101,145 SF 203,244 SF

PROJECT FEATURES

Freeway Visible Signage Truck Yard Depth: 190' Concrete Truck Courts Ample Power, Water, and Sewer 2-Story Corporate Atrium Entries Storm Water Compliant

- ▲ Dock high door
- Grade level door



7498 Colchester Court

Ground Floor 95,466 SF
Mezzanine 6,633 SF
Total 102,099 SF
Divisible to 30,000 SF

BUILDING FEATURES

Clear Height: 32'-34'

Dock Doors: 20 Grade Doors: 4

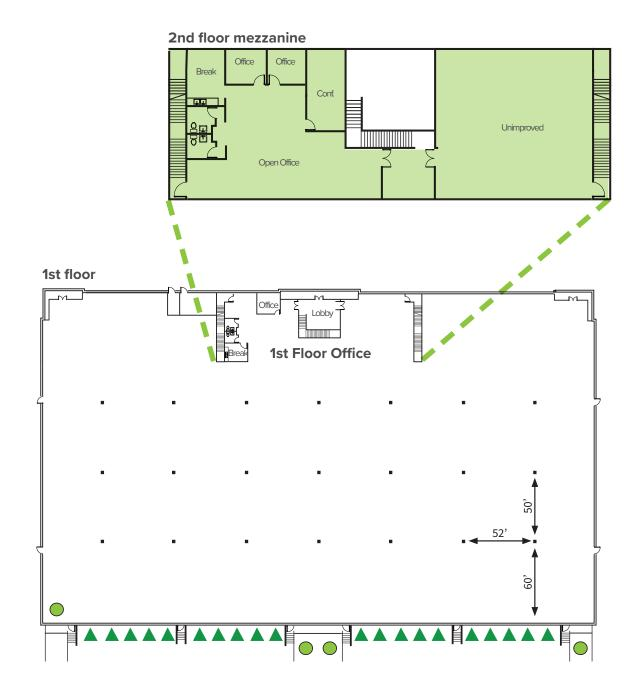
Typical Column Spacing: 52'x56'

Sprinklers: ESFR

Parking Ratio: 152 spaces (1.49:1)

Building Width: 400' Building Depth: 240'

Dock high doorGrade level door



7222 Airway Road



BUILDING FEATURES

Clear Height: 32'-34'

Dock Doors: 21

Grade Doors: 2 (up to 4)

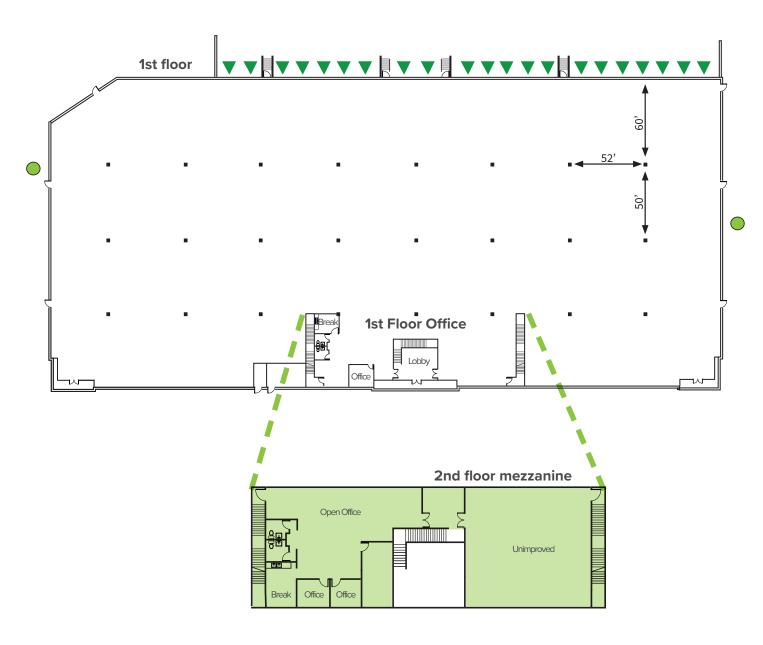
Typical Column Spacing: 52'x56'

Sprinklers: ESFR

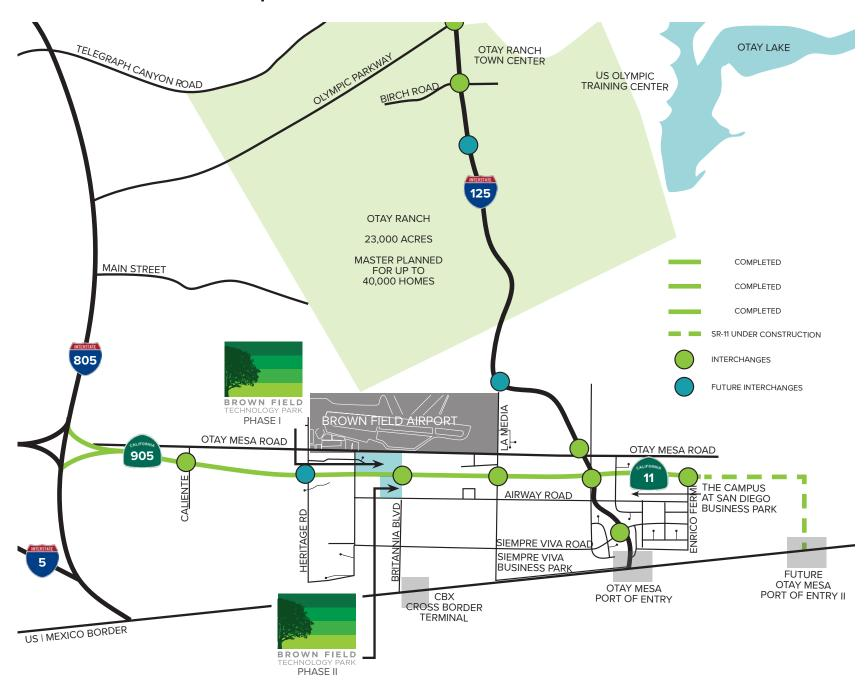
Parking Ratio: 176 spaces (1.74:1)

Building Width: 456' Building Depth: 210'

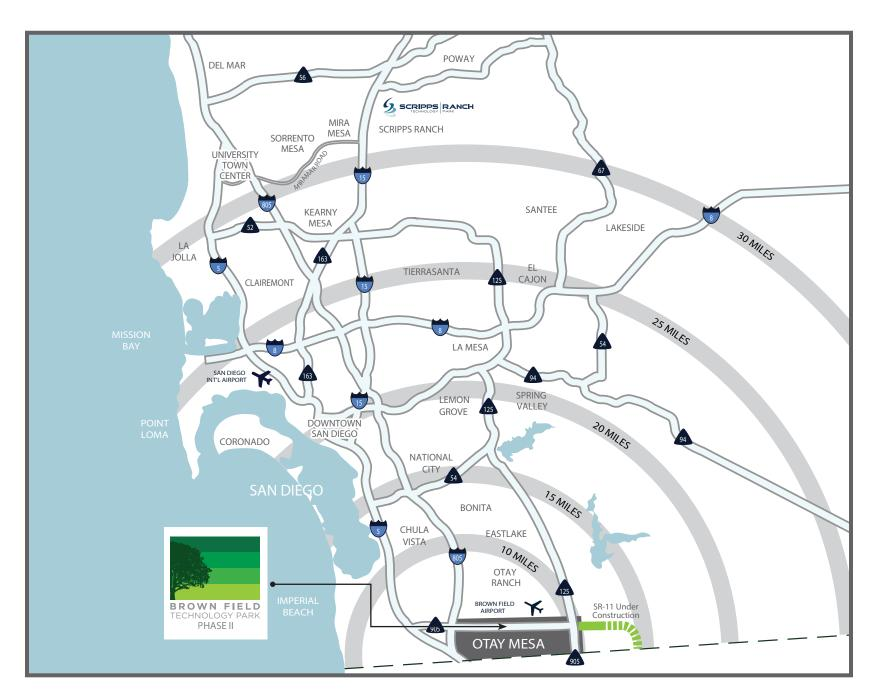
- Dock high door
- Grade level door



Access map



Location map





Project renderings













Andy Irwin RE Lic. #01302674 858 410 6376 andy.irwin@am.jll.com Joe Anderson RE Lic. #01509782 858 410 6360 joe.anderson@am.jll.com Greg Lewis RE Lic. #01365602 858 410 1251 greg.lewis@am.jll.com



Although information has been obtained from sources deemed reliable, neither Owner nor JLL makes any guarantees, warranties or representations, express or implied, as to the completeness or accuracy as to the information contained herein. Any projections, opinions, assumptions or estimates used are for example only. There may be differences between projected and actual results, and those differences may be material. The Property may be withdrawn without notice. Neither Owner nor JLL accepts any liability for any loss or damage suffered by any party resulting from reliance on this information if the recipient of this information has signed a confidentiality agreement regarding this matter, this information is subject to the terms of that agreement. ©2023.Jones Lang LaSalle IP, Inc. All rights reserved.

Murphy

Development Company www.murphydev.com

Murphy Development has master-planned and developed more than 10 million SF of corporate industrial and technology parks for Fortune 500 and other companies. The firm was established in San Diego in 1984.