380, 420, 440, & 462 STEVENS AVE







ENJOY THE BREEZE

Solana Crossing is a four-building, Class-A office & medical campus prominently located in the heart of Solana Beach.

Life is a breeze when anything you need is at your fingertips and less than five minutes away.

3

CROSSING WITH THE BEST SURF, SHOPS, FISH TACOS & BREW

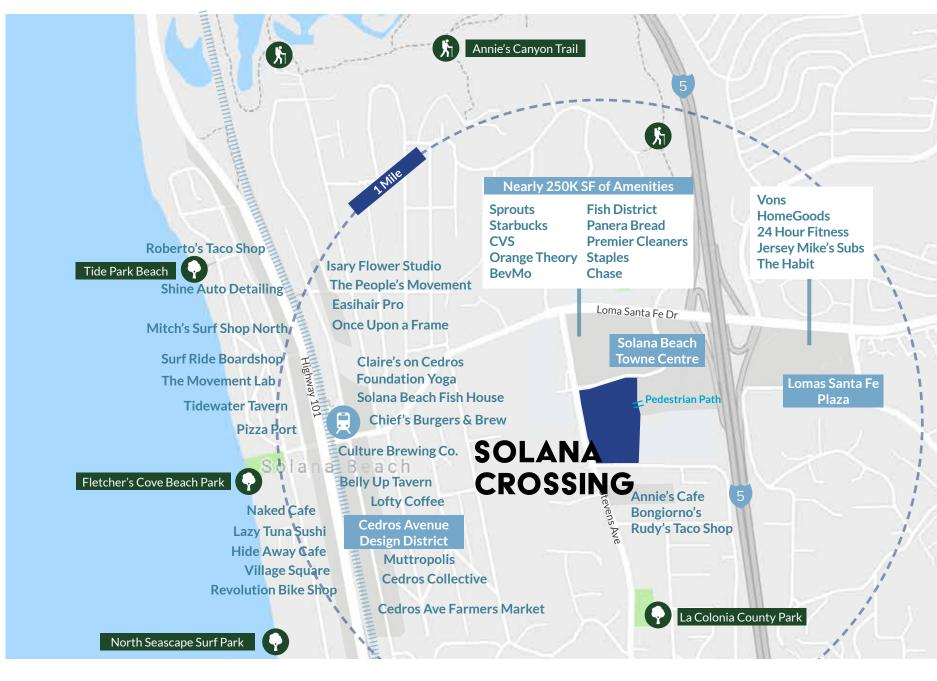












4



Class-A, Four Building, Coastal Campus Totaling ±224K SF







4:1,000 USF approximately 30% secured and covered



WALKABLE & AMENITY-RICH campus experience



EXTENSIVE GLASS LINES with private balconies in select suites

A 380 Stevens	5 Suites Available
B 420 Stevens	4 Suites Available
C 440 Stevens	3 Suites Available
D 462 Stevens	9 Suites Available

SUITE	SIZE	USE	AVAILABILITY	LEASE RATE	DESCRIPTION
380 STEVE	ENS				
205	1,883 RSF	Medical or Office	Immediately	Negotiable	Current build out includes reception, conference room, 4 private offices, break area, IT/storage room and open area for workstations.
211	2,474 RSF	Medical or Office	10/1/2023	Negotiable	Current build out includes reception, conference room, 4 private offices, break room, copy room, IT/storage room and open area for workstations.
212	3,023 RSF	Medical or Office	8/1/2023	Negotiable	Current build out includes reception, conference room, 7 private offices, break room, IT/storage room and open area for workstations.
308	2,000 RSF	Medical or Office	11/1/2023	Negotiable	Current build out includes reception, conference room, 5 private offices, break room, IT/storage room and open area for workstations. Access to private patio.
316	2,434 RSF	Medical or Office	Immediately	Negotiable	Current build out includes reception, 3 private offices, break room, storage/IT room and open area for workstations.
420 STEV	/ENS				
230	1,451 RSF	Office	Immediately	Negotiable	Current build out includes reception, conference room, 3 private offices and break room.
3rd Floor	13,724 RSF	Office	11/1/2023	Negotiable	Third floor can be made contiguous.
300	2,660-6,944 RSF	Office	Immediately	Negotiable	Double door entry off elevator lobby. Current build out includes reception, 11 window-lined private offices, 2 interior offices, conference room, break room, storage/IT room and open area for workstations. Planning 2 new spec suites (4,284 RSF and 2,660 RSF) as depicted on Page 19.
350	3,634 RSF	Office	Immediately	Negotiable	Available for sublease until 8/31/2023. Current build out includes 5 private offices, conference room, break room, storage/IT room and open area for workstations. Planning new spec suite as depicted on Page 20.
370	3,146 RSF	Office	11/1/2023	Negotiable	Current build out includes 7 private offices, conference room, break room, storage/IT room and open area for workstations.
440 STEV	/ENS				
260	9,743 RSF	Office	4/1/2024	Negotiable	Double door entry off elevator lobby. Current build out includes reception, multiple window-lined and interior private offices, conference rooms, break room, storage/IT room and open area for workstations.
350	2,875 RSF	Office	4/1/2024	Negotiable	Current build out includes reception, 3 private offices, conference room, break room, storage/IT room and open area for workstations.
370	1,735 RSF	Office	4/1/2024	Negotiable	Current build out includes conference room, open break area, storage/IT room and open area for workstations.

SUITE	SIZE	USE	AVAILABILITY	LEASE RATE	DESCRIPTION			
462 STEVENS								
1st Floor	1,933 RSF	Medical or Office	7/1/23 or Potentially Sooner	Negotiable	Partial first floor can be made contiguous.			
108	927 RSF	Medical or Office	Immediately	Negotiable	Current build out includes 2 private offices and open area for workstations. Direct access to outdoor deck.			
109	1,006 RSF	Medical or Office	7/1/2023	Negotiable	Current build out includes reception, conference room, 2 private offices and open area for workstations.			
2nd Floor	11,391 RSF	Medical or Office	Immediately	Negotiable	Partial second floor can be made contiguous.			
201	8,976 RSF	Medical or Office	Immediately	Negotiable	Double door entry off elevator lobby. Currently in white box condition.			
206	2,415 RSF	Medical or Office	Immediately	Negotiable	Double door entry off elevator lobby. Current build out includes reception, 5 private offices, conference room, IT/storage closet and open area for workstations.			
3rd Floor	14,498 RSF	Medical or Office	Immediately	Negotiable	Partial third floor can be made contiguous.			
300	3,121 RSF	Medical or Office	Immediately	Negotiable	Double door entry off elevator lobby. Current build out includes reception, 9 private offices, conference room, IT/storage closet, copy/print room and break room. Access to private patio.			
301	778 RSF	Medical or Office	Immediately	Negotiable	Current build out includes reception, 1 private office and open area for workstations.			
302	4,942 RSF	Medical or Office	Immediately	Negotiable	Current build out includes reception, 5 private offices, conference room, break room, IT/storage closets and open area for workstations. Access to private patio.			
305	3,632 RSF	Medical or Office	Immediately	Negotiable	Corner unit with private double door entry. Current build out includes 8 private offices, conference room, IT/storage closet and open area for workstations. Access to private patio.			
306	1,992 RSF	Medical or Office	Immediately	Negotiable	Current build out includes reception, conference, break area and open area for workstations.			



380 STEVENS

MEDICAL OR OFFICE USE

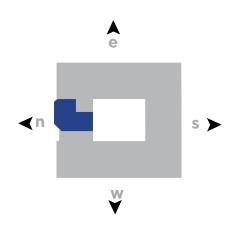
SOLANA CROSSING

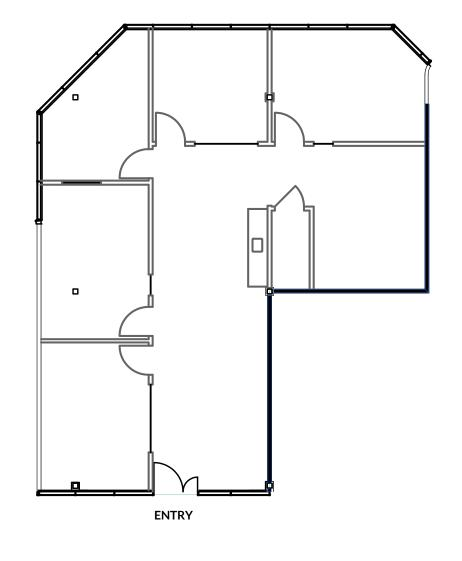
380 STEVENS AVENUE SUITE 205



Total: 1,883 RSF

Available: Immediately









DICK BALESTRI 858.546.4612

ELLYCIA HALDEN 858.546.4657 dick.balestri@cbre.com ellycia.halden@cbre.com

RYAN EGLI 858.546.4648 ryan.egli@cbre.com

DAN HENRY 760.438.8569 dan.henry@cbre.com

LARS EISENHAUER

760.438.8534 lars.eisenhauer@cbre.com

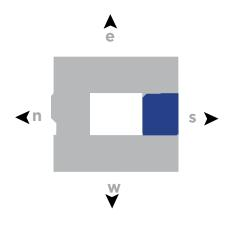
380 STEVENS AVENUE SUITE 211

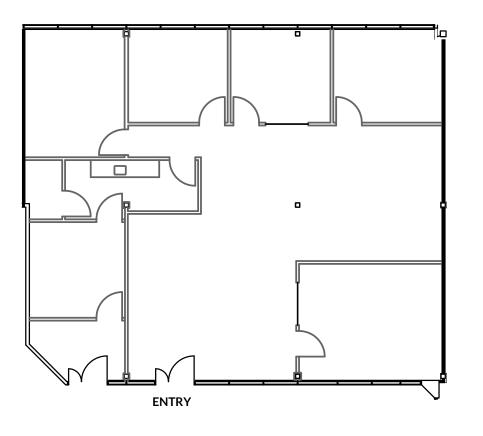


Total: 2,474 RSF

Available: 10/1/2023

CBRE





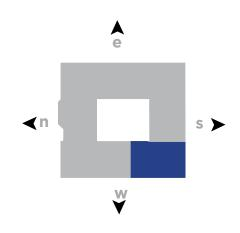
SOLANA CROSSING

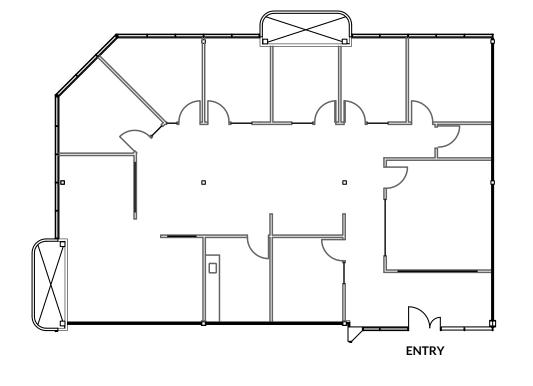
380 STEVENS AVENUE SUITE 212



Total: 3,023 RSF

Available: 8/1/2023







DICK BALESTRI 858.546.4612 dick.balestri@cbre.com

RYAN EGLI 858.546.4648 ryan.egli@cbre.com

ELLYCIA HALDEN 858.546.4657 ellycia.halden@cbre.com

Medical **DAN HENRY** 760.438.8569 Leasing: dan.henry@cbre.com

> LARS EISENHAUER 760.438.8534 lars.eisenhauer@cbre.com





DICK BALESTRI 858.546.4612

dick.balestri@cbre.com ellycia.halden@cbre.com

ELLYCIA HALDEN

858.546.4657

RYAN EGLI 858.546.4648 ryan.egli@cbre.com Medical Leasing:

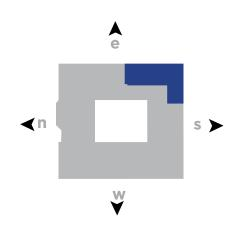
DAN HENRY 760.438.8569 dan.henry@cbre.com

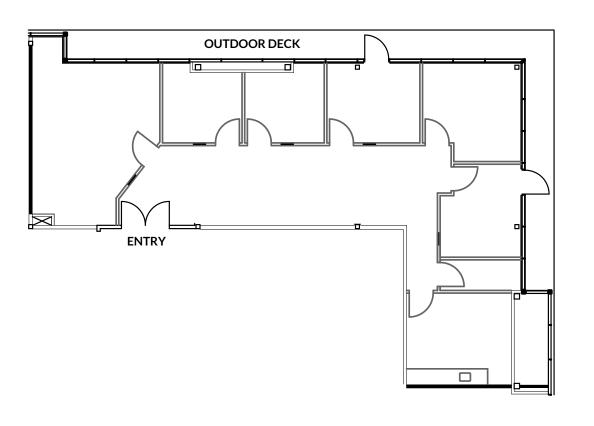
380 STEVENS AVENUE SUITE 308



Total: 2,000 RSF

Available: 11/1/2023





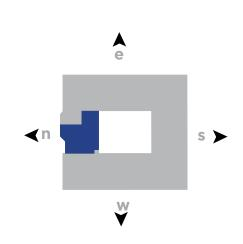
SOLANA CROSSING

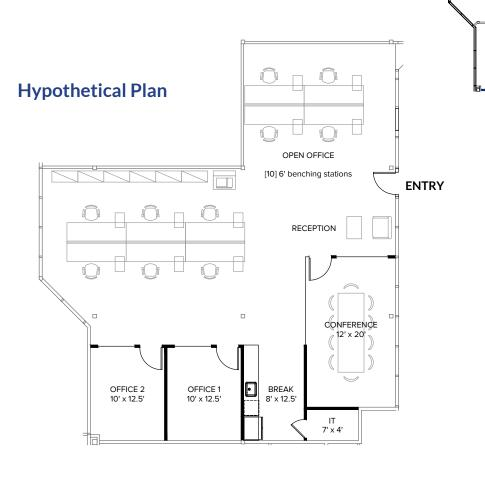
380 STEVENS AVENUE SUITE 316



Total: 2,434 RSF

Available: Immediately







DICK BALESTRI 858.546.4612 dick.balestri@cbre.com

RYAN EGLI 858.546.4648 ryan.egli@cbre.com **ELLYCIA HALDEN**

858.546.4657 ellycia.halden@cbre.com

> LARS EISENHAUER 760.438.8534 lars.eisenhauer@cbre.com

dan.henry@cbre.com

DAN HENRY

760.438.8569

Medical

Leasing:

CBRE

Leasing:

DICK BALESTRI

858.546.4648

ryan.egli@cbre.com

858.546.4612

858.546.4657 ellycia.halden@cbre.com dick.balestri@cbre.com **RYAN EGLI**

ELLYCIA HALDEN

Leasing:

DAN HENRY Medical 760.438.8569 dan.henry@cbre.com

As-Built



420 STEVENS

OFFICE USE

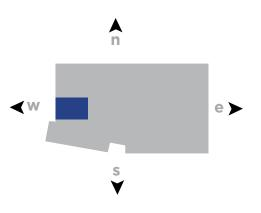
SOLANA CROSSING

420 STEVENS AVENUE SUITE 230

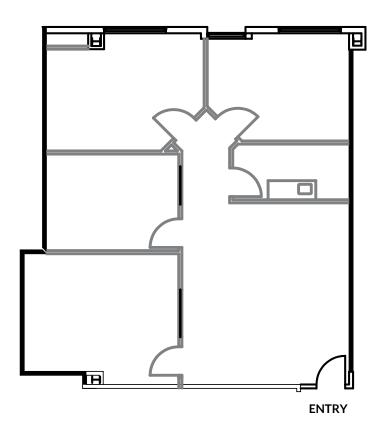


Total: 1,451 RSF

Available: Immediately



As-Built







DICK BALESTRI

858.546.4612

858.546.4657 dick.balestri@cbre.com ellycia.halden@cbre.com

ELLYCIA HALDEN

DAN HENRY

760.438.8569 dan.henry@cbre.com

LARS EISENHAUER 760.438.8534 lars.eisenhauer@cbre.com

CBRE

RYAN EGLI 858.546.4648 ryan.egli@cbre.com

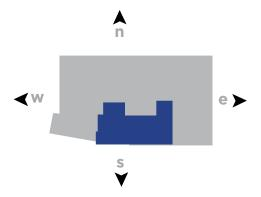
420 STEVENS AVENUE SUITE 300



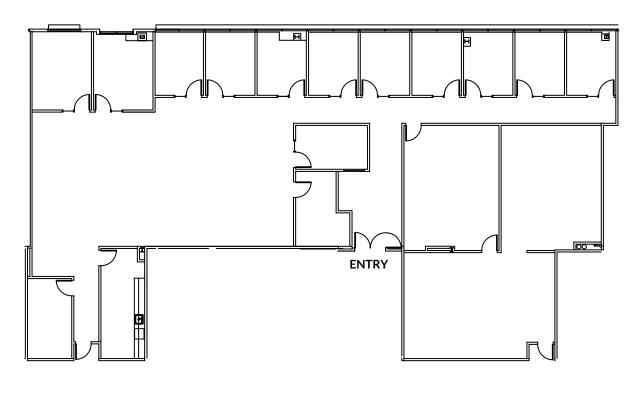
Total: 6,944 RSF

Available: Immediately

*Can be made contiguous with Suites 350 and 370 to 13,724 RSF



As-Built



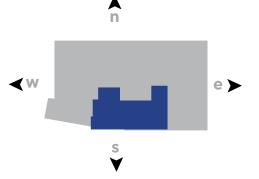
SOLANA CROSSING

420 STEVENS AVENUE SUITE 300

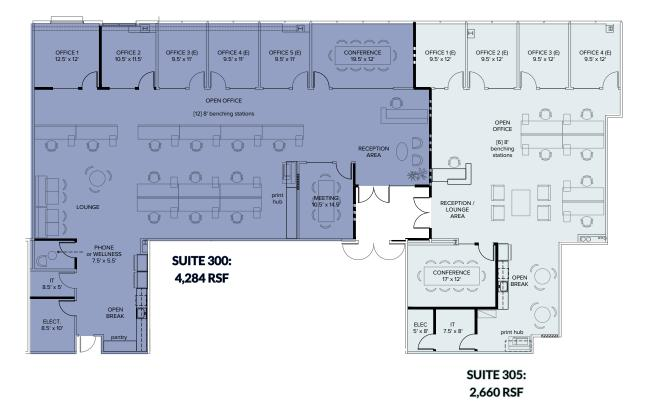


Total: 2,660-6,944 RSF **Available: Immediately**

*Can be made contiguous with Suites 350 and 370 to 13,724 RSF



Hypothetical Two-Tenant Plan



Leasing:

DICK BALESTRI 858.546.4612

RYAN EGLI

858.546.4648

ryan.egli@cbre.com

ELLYCIA HALDEN 858.546.4657 dick.balestri@cbre.com

ellycia.halden@cbre.com

Medical Leasing: **DAN HENRY** 760.438.8569 dan.henry@cbre.com

LARS EISENHAUER 760.438.8534 lars.eisenhauer@cbre.com



DICK BALESTRI 858.546.4612

RYAN EGLI

858.546.4648

ryan.egli@cbre.com

dick.balestri@cbre.com

858.546.4657 ellycia.halden@cbre.com

ELLYCIA HALDEN

Medical Leasing:

DAN HENRY 760.438.8569 dan.henry@cbre.com

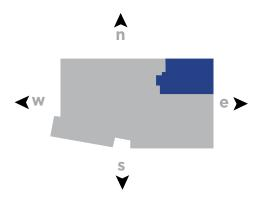
420 STEVENS AVENUE SUITE 350



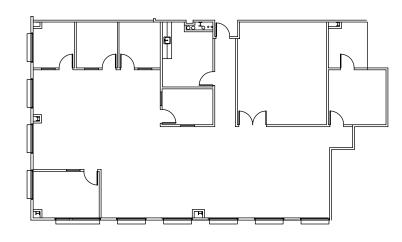
Total: 3,634 RSF

Available: Immediately

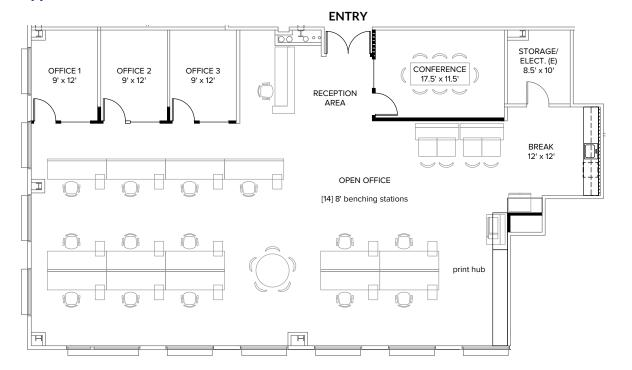
*Can be made contiguous with Suites 300 and 370 to 13,724 RSF



As-Built



Hypothetical Plan



SOLANA CROSSING

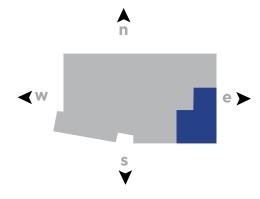
420 STEVENS AVENUE SUITE 370



Total: 3,146 RSF

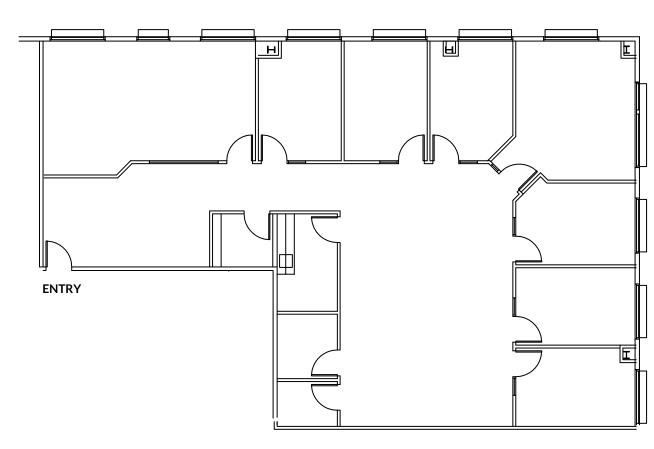
Available: 11/1/2023

*Can be made contiguous with Suites 300 and 350 to 13,724 RSF



CBRE

As-Built



Leasing:

DICK BALESTRI 858.546.4612

ELLYCIA HALDEN 858.546.4657 dick.balestri@cbre.com ellycia.halden@cbre.com

RYAN EGLI 858.546.4648 ryan.egli@cbre.com Medical Leasing: **DAN HENRY** 760.438.8569 dan.henry@cbre.com

LARS EISENHAUER 760.438.8534 lars.eisenhauer@cbre.com



DICK BALESTRI

RYAN EGLI 858.546.4648

ryan.egli@cbre.com

858.546.4612 dick.balestri@cbre.com

ELLYCIA HALDEN 858.546.4657 ellycia.halden@cbre.com Medical Leasing:

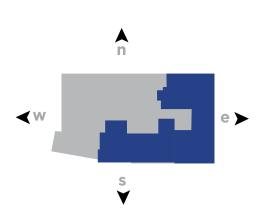
DAN HENRY 760.438.8569

dan.henry@cbre.com

420 STEVENS AVENUE SUITES 300/350/370



Total: 13,724 RSF





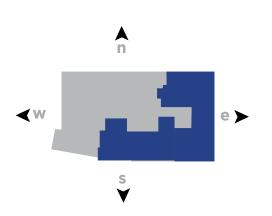
SOLANA CROSSING

420 STEVENS AVENUE SUITES 300/350/370

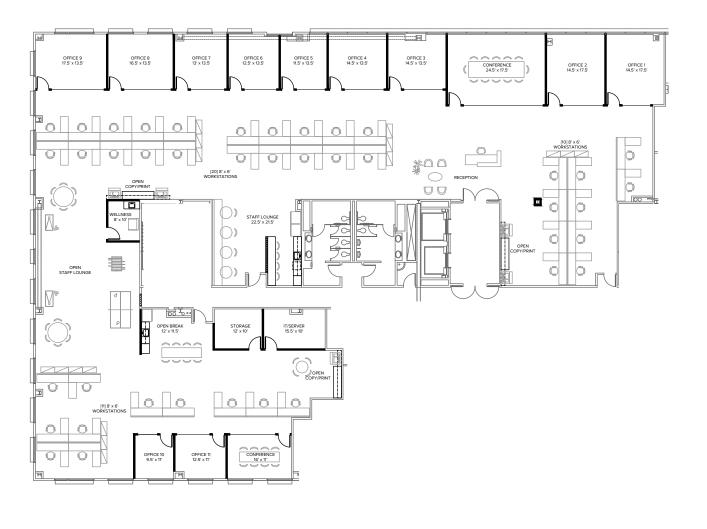


Total: 13,724 RSF

Available: 11/1/2023



Hypothetical Plan



Leasing:

DICK BALESTRI

858.546.4612 dick.balestri@cbre.com

RYAN EGLI 858.546.4648 ryan.egli@cbre.com **ELLYCIA HALDEN**

858.546.4657 ellycia.halden@cbre.com Medical Leasing: **DAN HENRY** 760.438.8569 dan.henry@cbre.com

LARS EISENHAUER 760.438.8534 lars.eisenhauer@cbre.com



Leasing:

DICK BALESTRI 858.546.4612

ELLYCIA HALDEN 858.546.4657 dick.balestri@cbre.com ellycia.halden@cbre.com

RYAN EGLI 858.546.4648 ryan.egli@cbre.com Medical Leasing:

DAN HENRY 760.438.8569

dan.henry@cbre.com



440 STEVENS

OFFICE USE

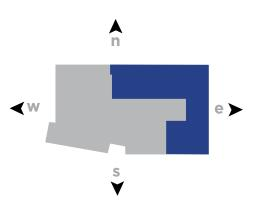
SOLANA **CROSSING**

440 STEVENS AVENUE SUITE 260

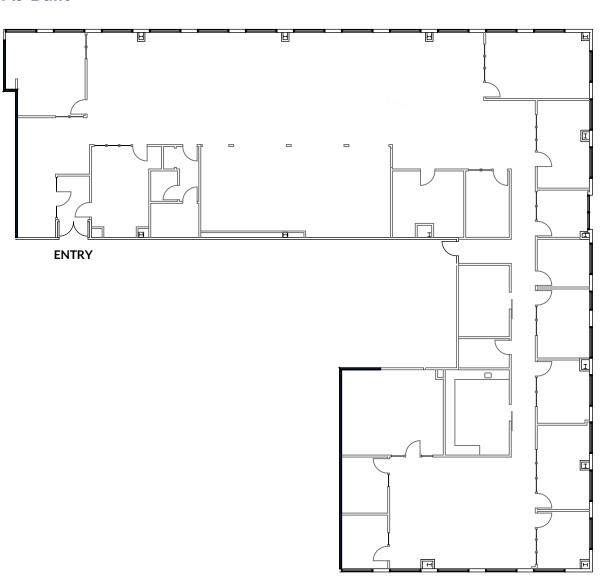


Total: 9,743 RSF

Available: 4/1/2024



As-Built







DICK BALESTRI 858.546.4612

ELLYCIA HALDEN 858.546.4657 dick.balestri@cbre.com ellycia.halden@cbre.com

DAN HENRY 760.438.8569 dan.henry@cbre.com

> LARS EISENHAUER 760.438.8534 lars.eisenhauer@cbre.com

CBRE

RYAN EGLI

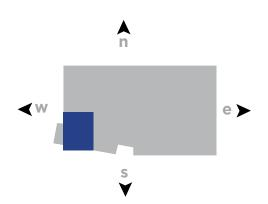
858.546.4648 ryan.egli@cbre.com

440 STEVENS AVENUE SUITE 350

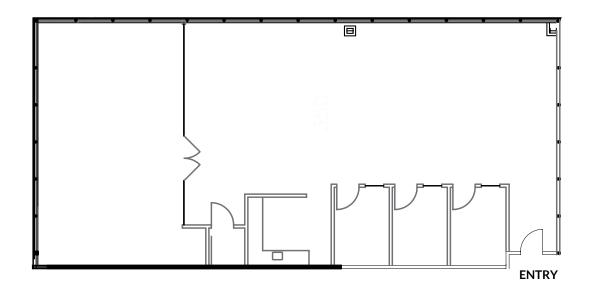


Total: 2,875 RSF

Available: 4/1/2024



As-Built



SOLANA CROSSING

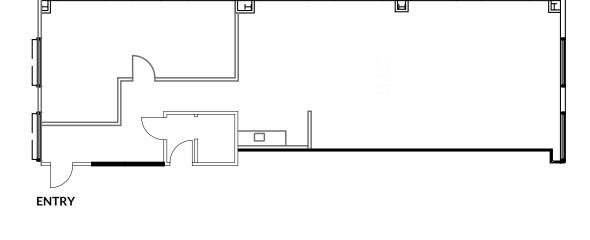
As-Built

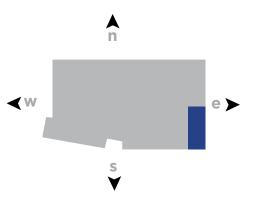
440 STEVENS AVENUE SUITE 370



Total: 1,735 RSF

Available: 4/1/2024





CBRE



DICK BALESTRI 858.546.4612 dick.balestri@cbre.com

RYAN EGLI 858.546.4648 ryan.egli@cbre.com **ELLYCIA HALDEN**

858.546.4657 ellycia.halden@cbre.com Medical Leasing: **DAN HENRY** 760.438.8569 dan.henry@cbre.com

LARS EISENHAUER 760.438.8534 lars.eisenhauer@cbre.com



DICK BALESTRI 858.546.4612

RYAN EGLI

858.546.4648

ryan.egli@cbre.com

ELLYCIA HALDEN dick.balestri@cbre.com

858.546.4657 ellycia.halden@cbre.com Medical Leasing:

DAN HENRY 760.438.8569 dan.henry@cbre.com



462 STEVENS

MEDICAL OR OFFICE USE

SOLANA CROSSING

As-Built

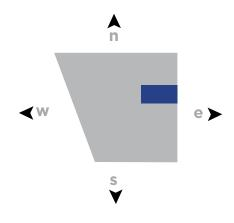
462 STEVENS AVENUE SUITE 108

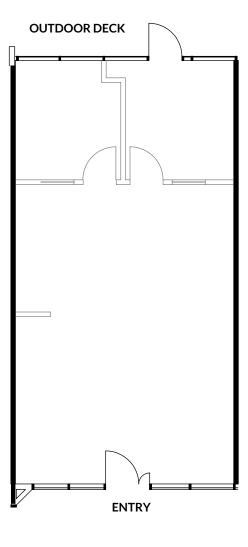


Total: 927 RSF

Available: Immediately

*Can be made contiguous with Suite 109 to 1,933 RSF





CBRE



DICK BALESTRI

RYAN EGLI 858.546.4648

ryan.egli@cbre.com

858.546.4612

ELLYCIA HALDEN 858.546.4657 dick.balestri@cbre.com ellycia.halden@cbre.com

DAN HENRY

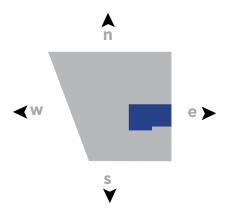
760.438.8569 dan.henry@cbre.com

462 STEVENS AVENUE SUITE 109



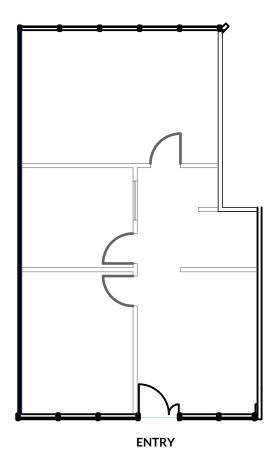
Total: 1,006 RSF Available: 7/1/2023

*Can be made contiguous with Suite 108 to 1,933 RSF



CBRE

As-Built



SOLANA CROSSING

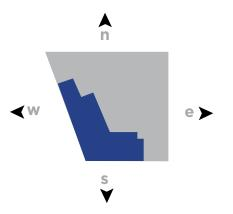
462 STEVENS AVENUE SUITE 201

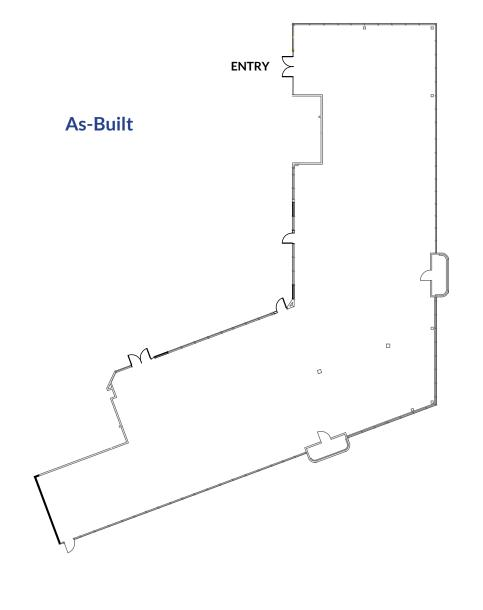


Total: 8,976 RSF

Available: Immediately

*Can be made contiguous with Suite 206 to 11,391 RSF





ELLYCIA HALDEN

ellycia.halden@cbre.com

858.546.4657



DICK BALESTRI 858.546.4612

858.546.4657 ellycia.halden@cbre.com dick.balestri@cbre.com

RYAN EGLI 858.546.4648 ryan.egli@cbre.com **ELLYCIA HALDEN**

Leasing:

Medical

DAN HENRY 760.438.8569 dan.henry@cbre.com

> LARS EISENHAUER 760.438.8534 lars.eisenhauer@cbre.com





DICK BALESTRI

858.546.4612 dick.balestri@cbre.com

RYAN EGLI 858.546.4648 ryan.egli@cbre.com



DAN HENRY 760.438.8569

dan.henry@cbre.com

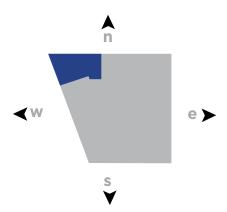
462 STEVENS AVENUE SUITE 206



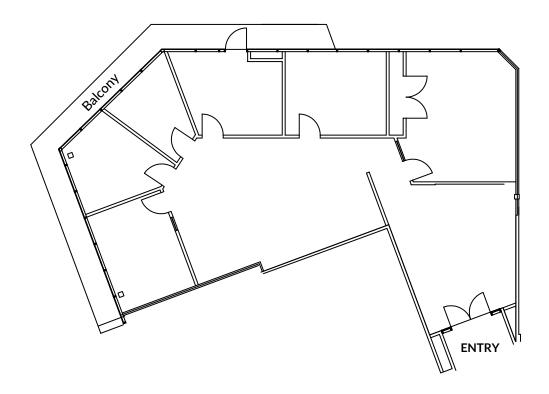
Total: 2,415 RSF

Available: Immediately

*Can be made contiguous with Suite 201 to 11,391 RSF



As-Built



SOLANA CROSSING

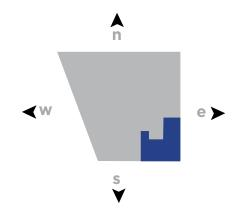
462 STEVENS AVENUE SUITE 300



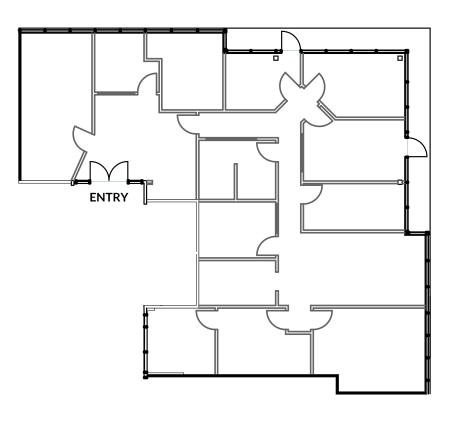
Total: 3,121 RSF

Available: Immediately

*Can be made contiguous with Suites 301, 302, 305 and 306 to 14,498 RSF



As-Built





DICK BALESTRI

858.546.4612 dick.balestri@cbre.com

RYAN EGLI 858.546.4648 ryan.egli@cbre.com **ELLYCIA HALDEN**

858.546.4657 ellycia.halden@cbre.com

Medical Leasing: **DAN HENRY** 760.438.8569 dan.henry@cbre.com

LARS EISENHAUER 760.438.8534 lars.eisenhauer@cbre.com





DICK BALESTRI 858.546.4612

dick.balestri@cbre.com

ELLYCIA HALDEN

ellycia.halden@cbre.com

858.546.4657

RYAN EGLI 858.546.4648

ryan.egli@cbre.com

Medical

Leasing:

DAN HENRY 760.438.8569

dan.henry@cbre.com

As-Built

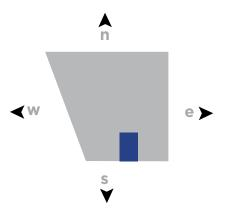
462 STEVENS AVENUE SUITE 301

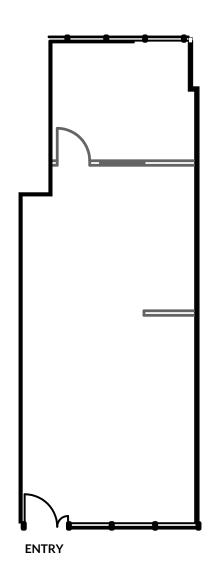


Total: 778 RSF

Available: Immediately

*Can be made contiguous with Suites 300, 302, 305 and 306 to 14,498 RSF





SOLANA CROSSING

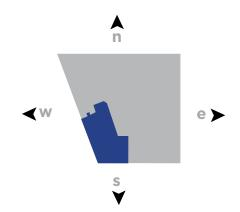
462 STEVENS AVENUE SUITE 302



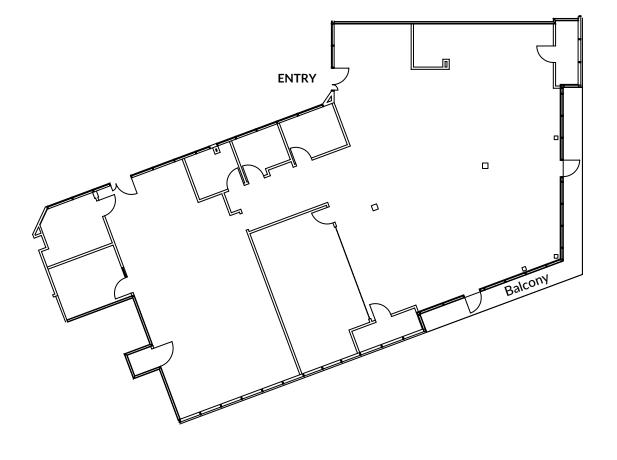
Total: 4,942 RSF

Available: Immediately

*Can be made contiguous with Suites 300, 301, 305 and 306 to 14,498 RSF



As-Built





DICK BALESTRI 858.546.4612

dick.balestri@cbre.com RYAN EGLI 858.546.4648 ryan.egli@cbre.com

ELLYCIA HALDEN 858.546.4657

ellycia.halden@cbre.com

Medical Leasing: **DAN HENRY** 760.438.8569 dan.henry@cbre.com

LARS EISENHAUER 760.438.8534 lars.eisenhauer@cbre.com





DICK BALESTRI 858.546.4612

dick.balestri@cbre.com

858.546.4657 ellycia.halden@cbre.com

ELLYCIA HALDEN

RYAN EGLI 858.546.4648 ryan.egli@cbre.com Medical Leasing:

DAN HENRY 760.438.8569 dan.henry@cbre.com

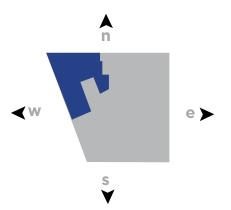
462 STEVENS AVENUE SUITE 305



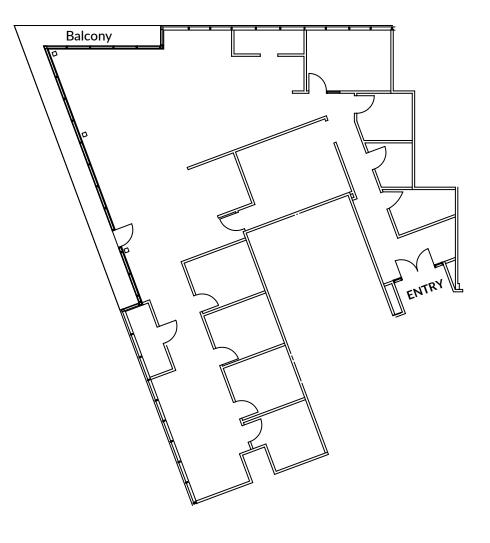
Total: 3,632 RSF

Available: Immediately

*Can be made contiguous with Suites 300, 301, 302 and 306 to 14,498 RSF



As-Built



SOLANA CROSSING

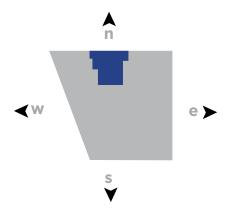
462 STEVENS AVENUE SUITE 306



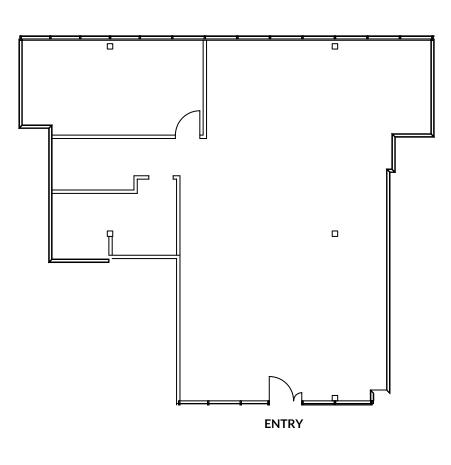
Total: 1,992 RSF

Available: Immediately

*Can be made contiguous with Suites 300, 301, 302 and 305 to 14,498 RSF



As-Built





DICK BALESTRI 858.546.4612


dick.balestri@cbre.com

RYAN EGLI 858.546.4648 ryan.egli@cbre.com

ELLYCIA HALDEN 858.546.4657 ellycia.halden@cbre.com

Medical Leasing: **DAN HENRY** 760.438.8569 dan.henry@cbre.com

LARS EISENHAUER 760.438.8534 lars.eisenhauer@cbre.com



DICK BALESTRI

RYAN EGLI 858.546.4648

ryan.egli@cbre.com

858.546.4612 dick.balestri@cbre.com

858.546.4657 ellycia.halden@cbre.com

ELLYCIA HALDEN

Medical Leasing:

DAN HENRY

760.438.8569 dan.henry@cbre.com



For Over 50 Years, American Assets Trust (AAT) has Been Acquiring, Improving and Developing Premier Office, Retail and Residential Properties with the Philosophy that a Unique Location Creates a Unique Opportunity for Success.

AAT is one of the largest real estate groups in the San Diego region and offers full-service real estate services on over 3.5 million square feet of office buildings throughout California, Oregon, Washington and Hawaii.

Additionally, the company's portfolio encompasses approximately 3.2 million square feet of retail and over 2,112 residential apartment units throughout some of the nation's most desirable markets in California, Oregon, Texas and Hawaii. AAT has strong relationships with some of the world's largest financial institutions, including Wells Fargo Bank, Bank of America Merrill Lynch, US Bank, PNC Financial Services, and RBC Bank. AAT's financial strength, diversified holdings, and conservative investment philosophy make us an ideal landlord and partner.

Learn more at www.AmericanAssetsTrust.com

CBRE

Office Leasing:

DICK BALESTRI

Lic. 00452884 858.546.4612 dick.balestri@cbre.com

RYAN EGLI

Lic. 01445615 858.546.4648 ryan.egli@cbre.com

ELLYCIA HALDEN

Lic. 01984836 858.546.4657 ellycia.halden@cbre.com

Medical Leasing:

DAN HENRY

Lic. 02035998 760.438.8569 dan.henry@cbre.com

LARS EISENHAUER

Lic. 01372911 760.438.8534 lars.eisenhauer@cbre.com

© 2023 CBRE, Inc. All rights reserved. This information has been obtained from sources believed reliable, but has not been verified for accuracy or completeness. You should conduct a careful, independent investigation of the property and verify all information. Any reliance on this information is solely at your own risk. CBRE and the CBRE logo are service marks of CBRE, Inc. All other marks displayed on this document are the property of their respective owners, and the use of such logos does not imply any affiliation with or endorsement of CBRE. Photos herein are the property of their respective owners. Use of these images without the express written consent of the owner is prohibited.