

A 404,832 SF CLASS A INDUSTRIAL PARK 6 INDUSTRIAL BUILDINGS FOR LEASE & SALE | 22,700 – 183,695 SF WAREHOUSE / DISTRIBUTION / MANUFACTURING | SAN DIEGO



Buildings available from 22,700 – 183,695 SF

ACCESS AT YOUR DOORSTEP

Unique owner user development opportunity in San Diego's most accessible, functional, and attractive new industrial project

Rare Opportunity

Dwindling supply of buildings available for sale throughout San Diego. Ideal site with immediate access to customers, highly skilled labor and commercial border crossing.

Flexibility

Own or lease, newly constructed Class A industrial buildings from 22,700 to 183,695 SF

Functionality

Class A project featuring 32' clear heights, ESFR fire suppression systems, 135'+ private and 200' shared truck court depths, functional dock-active buildings

One of One

Only owner/user project currently under construction in San Diego County





Separate & Secure

Highly secure with no shared environment, ability to fence and secure

Attract & Retain Talent

Affordable living options and "reverse commute" traffic patterns for employees, access to highly skilled and blue-collar labor

POPULATION



1,640,002 within 20 miles

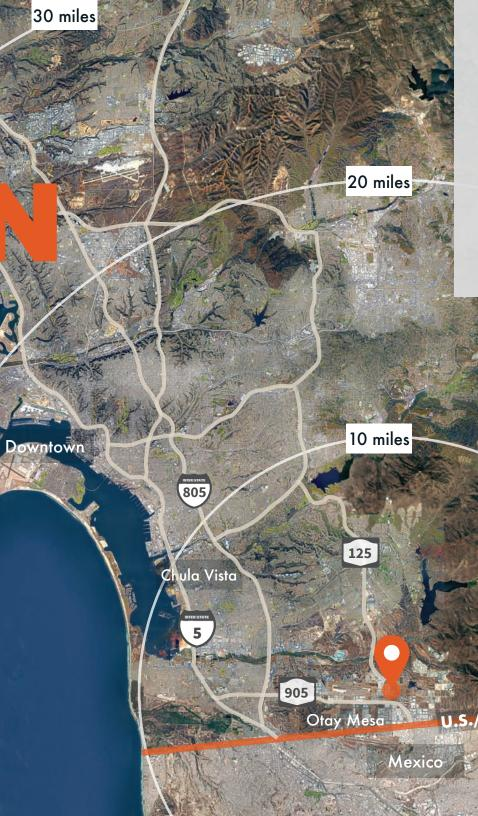
489,263 within 10 miles



2020 HOUSING UNITS 830,704 within 30 miles

594,998 within 20 miles

147,537 within 10 miles



Border quick stats:

#1 THE WORLD'S BUSIEST LAND BORDER CROSSING (SAN YSIDRO & OTAY MESA PORTS OF ENTRY)

±**\$45B** IN TRADE CROSSES ANNUALLY THROUGH OTAY MESA PORTS OF ENTRY



Immediate access to:

SR 905, SR 125, and SR 11 Freeways

Otay Mesa Commercial border crossing

Pilot Travel Center Full service trucking operation

Drive times to:

45 min Escondido

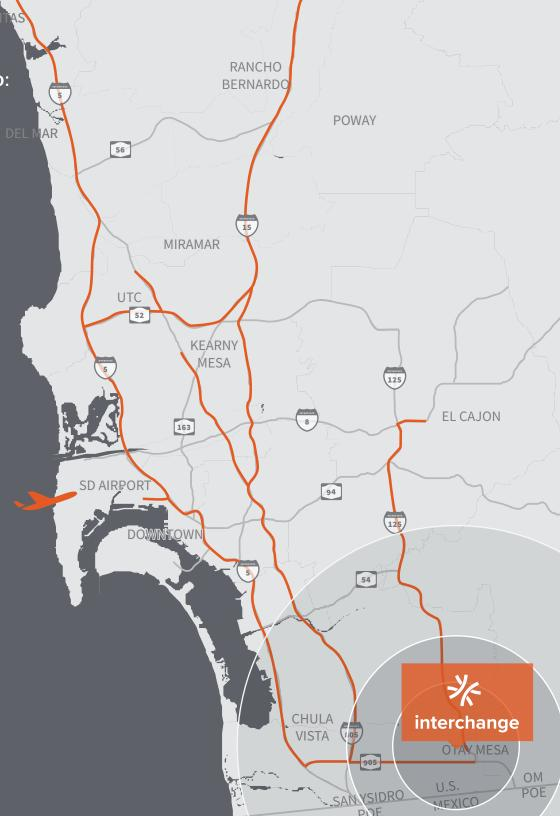
27 min Miramar/UTC

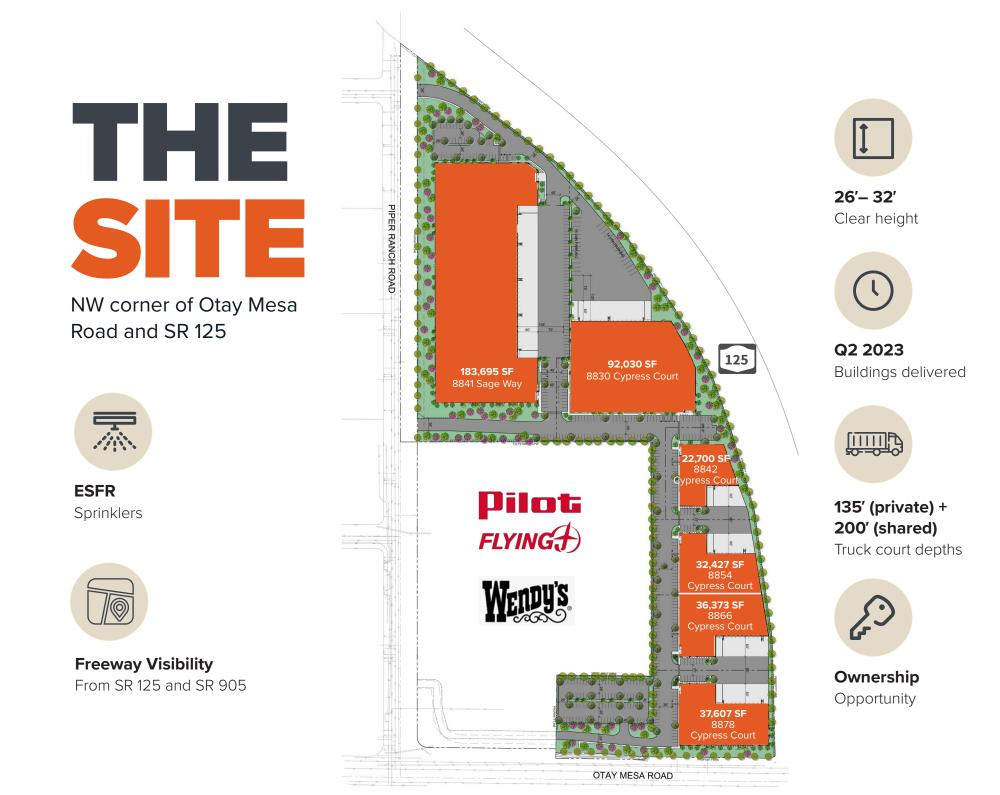
24 min El Cajon

22 min Kearny Mesa

19 min Downtown/Airport

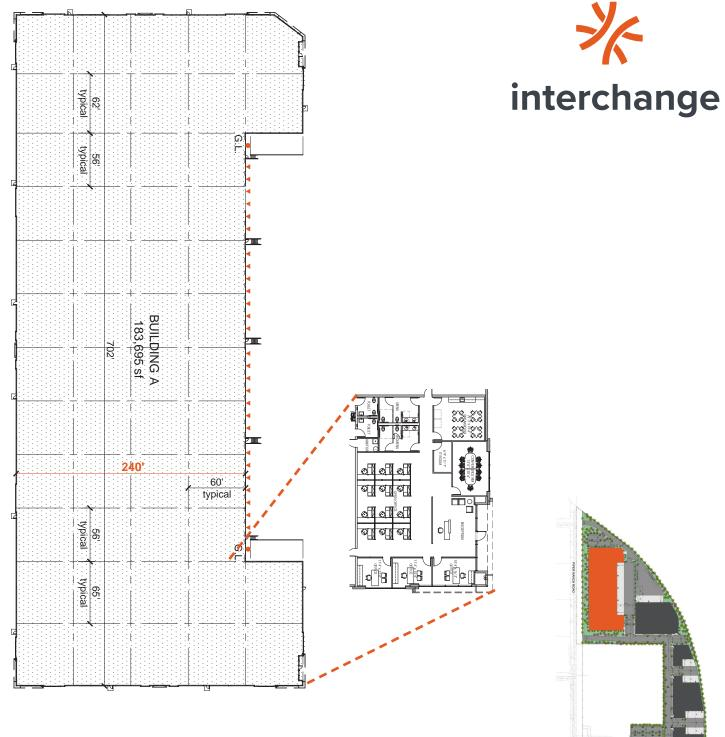
Interchange Otay Mesa











▲ 27 DOCK DOORS ● 2 GRADE LEVEL DOORS





POWER



STALLS

















TOTAL SPACE AVAILABLE (SF)







CLEAR HEIGHT

SPRINKLERS

MINIMUM





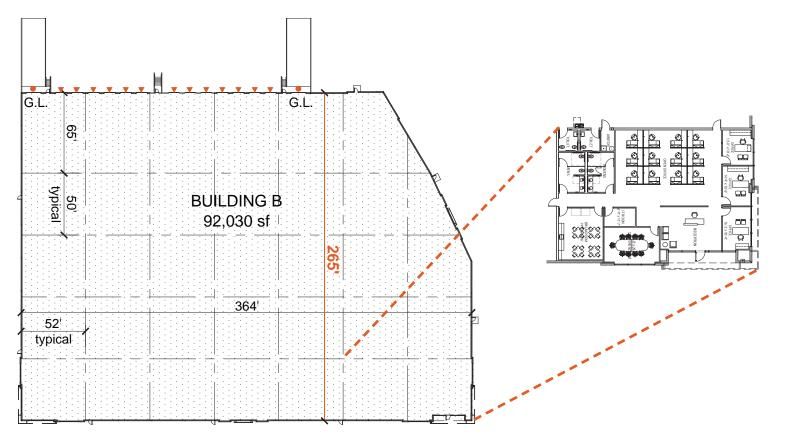
COLUMN SPACING 56-60



2 GRADE DOORS









▲ 13 DOCK DOORS ● 2 GRADE LEVEL DOORS





POWER

STALLS







VEHICLE PARKING



SPEED BAY

35



OFFICE (SF) B.















CLEAR HEIGHT

SPRINKLERS

MINIMUM



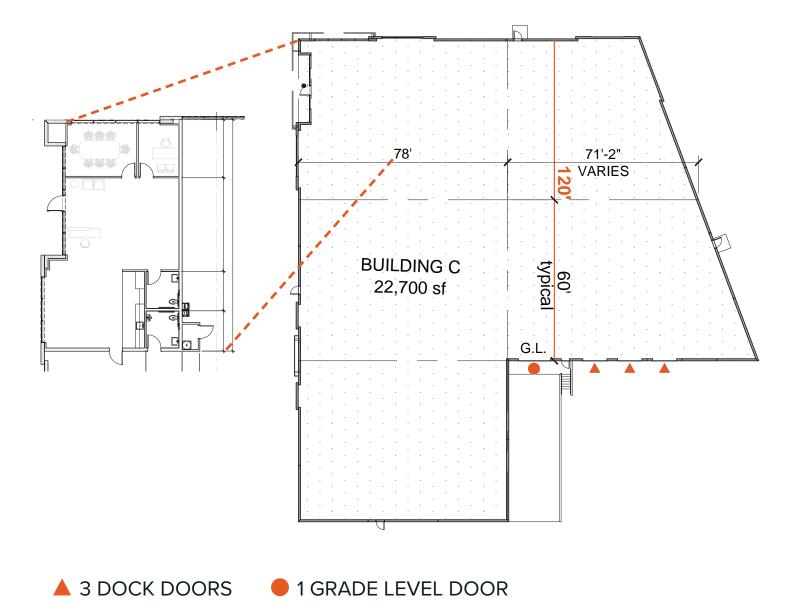




2 GRADE DOORS




























STALLS











3 DOCK



1 GRADE



COLUMN SPACING

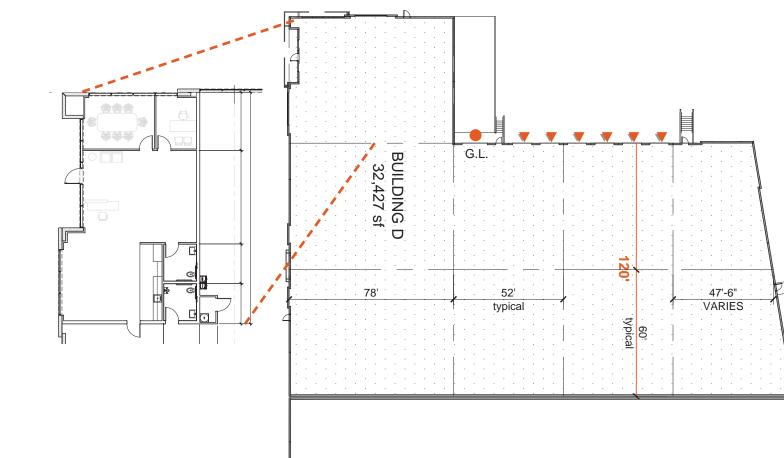


ESFR SPRINKLERS

















TOTAL SPACE AVAILABLE (SF)



6 DOCK













STALLS





MINIMUM







COLUMN SPACING

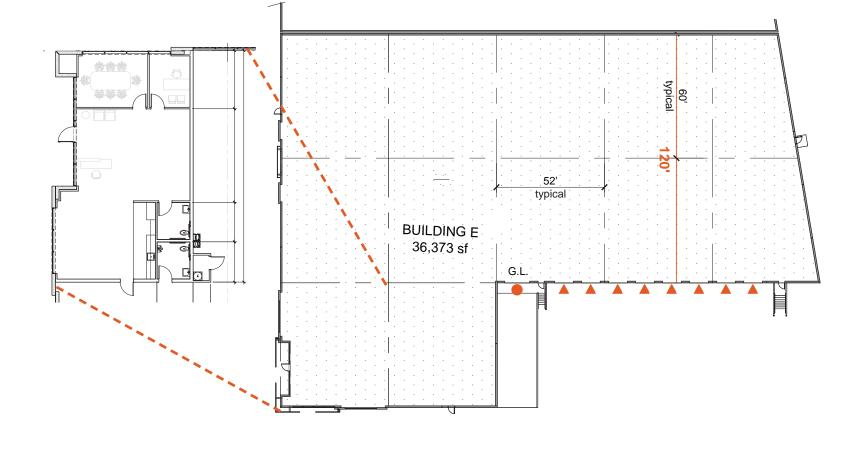




















TOTAL SPACE AVAILABLE (SF)






DOORS



OFI	FICE (SF)
1	,500




SPEED BAY 5





STALLS







MINIMUM







COLUMN SPACING



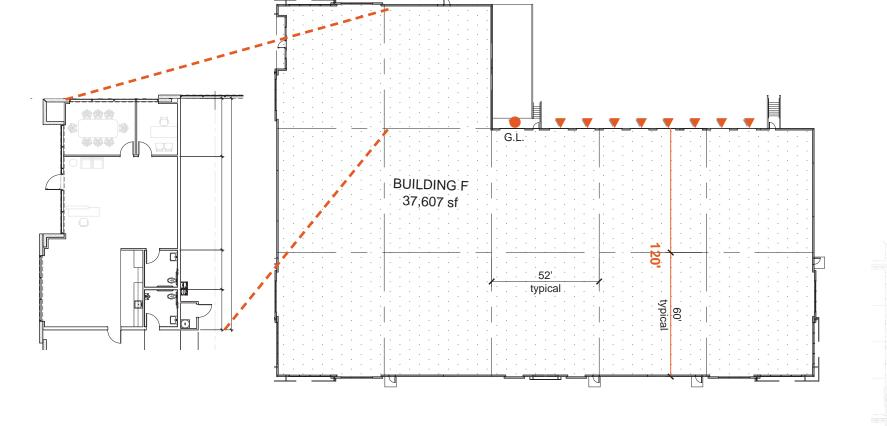












THE PLANS 8878 CYPRESS COURT





TOTAL SPACE AVAILABLE (SF) 37,607















STALLS





MINIMUM







COLUMN SPACING



ESFR SPRINKLERS







Otay Mesa

CORPORATE NEIGHBORS

Surrounded by strong demographics and great accessibility



8 International Railroad crossings for freight shipments



Mexican ports of entry: El Chaparral, San Ysidro, Otay Mesa and Tecate



40% of population resides in communities along the U.S.-Mexico border



+106M individual crossings per year



public U.S. ports of entry: San Ysidro, Otay Mesa & Tecate

3



+48M cars and trucks cross the border per year



#1 The world's busiest land border crossing (San Ysidro & Otay Mesa ports of entry)



in trade crosses annually through Otay Mesa ports of entry



CONTACT

Andy Irwin

+1 858 232 1709 andy.irwin@jll.com RE lic. #01302674 Joe Anderson

+1 619 573 7206 joe.anderson@jll.com RE lic. #01509782 Greg Lewis

+1 858 410 1251 greg.lewis@jll.com RE lic. #01365602



Although information has been obtained from sources deemed reliable, neither Owner nor JLL makes any guarantees, warranties or representations, express or implied, as to the completeness or accuracy as to the information contained herein. Any projections, opinions, assumptions or estimates used are for example only. There may be differences between projected and actual results, and those differences may be material. The Property may be withdrawn without notice. Neither Owner nor JLL accepts any liability for any loss or damage suffered by any party resulting from reliance on this information. If the recipient of this information has signed a confidentiality agreement regarding this matter, this information is subject to the terms of that agreement. ©2023.Jones Lang LaSalle IP, Inc. All rights reserved.